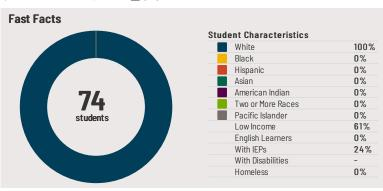
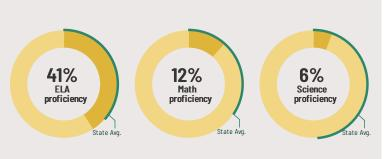
Pleasant Hill High School

PO Box 277 Pleasant Hill, IL 62366 (217) 734-2311



Grades: 9 - 12 District: Pleasant Hill CUSD 3 Principal: Mr.Ron Edwards Superintendent: Mr.Ron Edwards



Academic Success

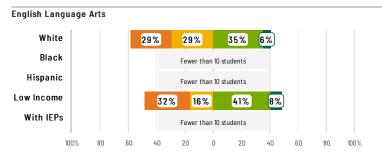
High school students take the SAT in English Language Arts and Math. The display shows SAT ELA & Math results in four performance levels.

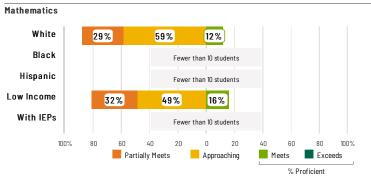





Success by Student Group

This display shows SAT ELA & Math performance levels for each student group. No data is shown for groups with fewer than 10 students.





School Environment



More Effective Leaders

Do principals and teachers implement a shared vision for success?

More Collaborative Teachers

Do teachers collaborate to promote professional growth?

Average Ambitious Instruction

Are classes challenging and engaging?

More Supportive Environment

Is the school safe, demanding, and supportive?

More Involved Families

Does the entire staff build strong external relationships?

College Readiness

Early College Coursework

Students taking early college coursework in grades 10, 11, and 12

Postsecondary Enrollment

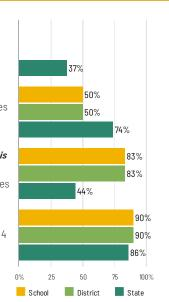
Students who enroll at colleges and universities

Community College Remediation *(lower is better)*

Students enrolled in Illinois community colleges who require remedial coursework

Graduation Rate

Percentage of students who graduated within 4 years



Pleasant Hill High School

School Highlights

Academic Courses

Band, Calculus, Choir, College Algebra, Economics, English 101, Home Economics/Family and Consumer Science, Personal Finance, Spanish I, Spanish I-II, Spanish I-III

Physical Education, Heath and Wellness

Health Education Courses, Nutrition, Weight Lifting/Toning

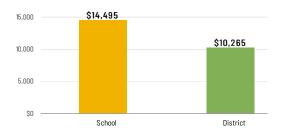
Other Programs and Activities

School Awards

US News Bronze Medal School 2009

School-Level Finance

The Every Student Succeeds Act requires LEAs to report school-level expenditure data, beginning with School Year 18-19 data. LEAs are required to report actual personnel and non-personnel expenditures of both site-specific and district centralized expenditures. Expenditures are shown at the site level and must be disaggregated by source of funds (federal vs. state/local). These data are self-reported and may differ from AFR data.



Educator Measures

This school has had **2 principal(s)** over the past 6 years. In the last three years, an average of **90% of teachers** return to this school each year.

Career Development Courses and Programs

Accounting I, Agricultural Business Management, Agricultural Construction and Technology, Agricultural Cooperative Education, Agricultural Mechanics and Technology, Agricultural Sales and Marketing, Basic Agricultural Science, Biological Science Applications in Agriculture – Plants, Business and Technology Concepts, Cabinetmaking & Millwork I, Carpentry I, Carpentry II,

Athletics

Boy's Baseball, Boy's Basketball, Boy's Football, Boy's Track & Field, Girl's Basketball, Girl's Softball, Girl's Track & Field, Girl's Volleyball

School Personnel Resources

School Guidance Counselor, Special Education Teacher

Facilities

Student Attendance and Mobility

Attendance Rate

Rate at which students are present at school, not including excused or unexcused absences

Chronic Absenteeism

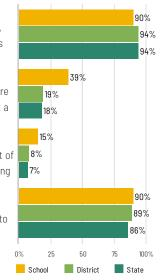
Percentage of students who miss 10 % or more of school days per year either with or without a valid excuse

Student Mobility

Percentage of students who transfer in or out of the school during the school year, not including graduates

Teacher Retention

Percentage of full time teachers who return to the same school year to year



FOR MORE INFORMATION

Visit <u>IllinoisReportCard.com</u> to see additional details about each item of information for this school. There you will find charts spanning multiple years, detailed explanations, resources, more of the school's programs and activities, and powerful tools that let you dig deeper into data.

Most of this data has been collected by ISBE from school districts through data systems. Some information, such as the School Highlights, is entered directly by principals and can be updated throughout the year.